Blade Lite

BLD-LT-600 BLD-LT-920 BLD-LT-1200 BLD-LT-1500

Blade Lite is an attractive, sleek stand in anodized silver with chrome endcaps and a streamlined base design. With four base widths to choose from, there is a Blade Lite to fit every space.



We are continually improving and modifying our product range and reserve the right to vary the specifications without prior notice. All dimensions and weights quoted are approximate and we accept no responsibility for variance. E&OE. See Graphic Templates for graphic bleed specifications.

features and benefits:

- Comes complete with base, premium grip rail, three-piece bungee pole(s) and carry bag
- Four sizes to choose from: 600, 920, 1200 and 1500mm wide
- Weighted base for stability
- Adjustable leveling feet
- Protective foam padding in bag
- Lifetime hardware warranty against manufacturer defects

dimensions:

Hardware

Graphic

Assembled unit:

600mm: 25.5"w x 8.62"d x 86"h 647.69mm(w) x 219.07mm(d) x 2184.4mm(h)

920mm: 38"w x 8.62"d x 86"h

965.19mm(w) x 219.07mm(d) x 2184.4mm(h)

1200mm: 49"w x 8.62"d x 86"h

1244.6mm(w) x 219.07mm(d) x 2184.4mm(h)

1500mm: 61"w x 8.62"d x 86"h

1549.39mm(w) x 219.07mm(d) x 2184.4mm(h)

Visible dimensions: 600mm: 23.5"w x 83.25"h 596.9mm(w) x 2114.5mm(h)

920mm: 36"w x 83.25"h 914.4(w) x 2114.5mm(h)

1200mm: 47.25"w x 83.25"h 1200.1mm(w) x 2114.5mm(h)

1500mm: 59"w x 83.25"h 1498.6mm(w) x 2114.5mm(h)

Refer to related graphic template for more information

additional information:

Stand is supplied with premium top rail including both gripper and adhesive options, we recommend use of clamp rail

Blade Lite 600 and 920 are supplied with one bungee pole per unit while 1200 and 1500 come with two bungee poles per unit Shipping

Shipping dimensions - ships in one box 600mm: 29.53"l x 9.84"w x 4.92"h

750.062mm(l) x 249.94mm(w) x 124.97mm(h)

920mm: 41.73"l x 9.84"w x 4.92"h

1059.94mm(l) x 249.94mm(w) x 124.97mm(h)

1200mm: 53.15"l x 9.84"w x 4.92"h

1350.01mm(l) x 249.94mm(w) x 124.97mm(h)

1500mm: 64.96"l x 9.84"w x 4.92"h

1649.98mm(l) x 249.93mm(w) x 124.97mm(h)

Approximate shipping weight: 600mm: 6.72lbs/3.05kg

920mm: 12.12lbs/5.5kg

1200mm: 14.33lbs/6.5kg

1500mm: 18.47lbs/8.4kg

Graphic materials:

13 oz flatmaxx vinyl or Premium 100%

opaque fabric

Pole heights for the Blade 600:

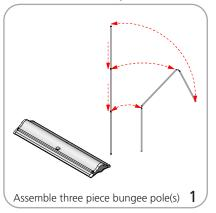
1 pole: 21" 2 pole: 41.5" 3 pole: 62.5" 4 pole: 83.25"

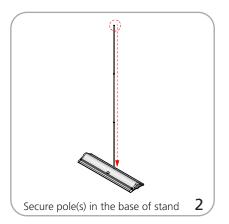
Pole heights for remaining blade lites:

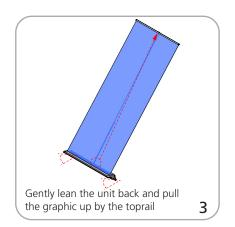
1 pole: 27.75" 2 pole: 55.5" 3 pole: 83.25"

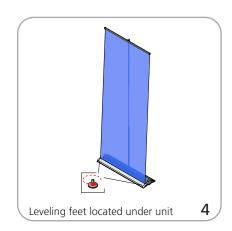
08/12/15

Blade Lite set-up

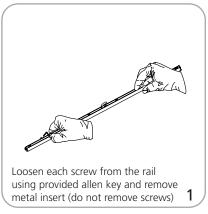


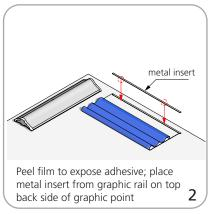


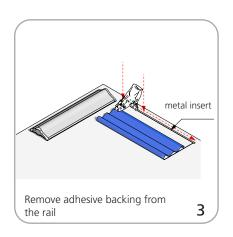


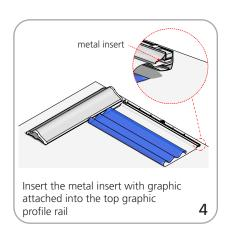


Graphic to toprail attachment (metal insert)

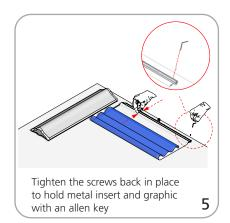


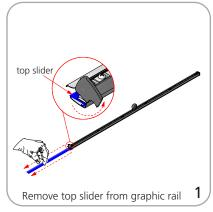


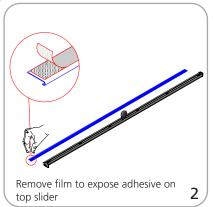


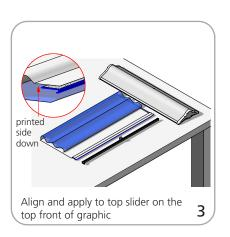












Insert graphic onto graphic rail 4

Graphic to base attachment

